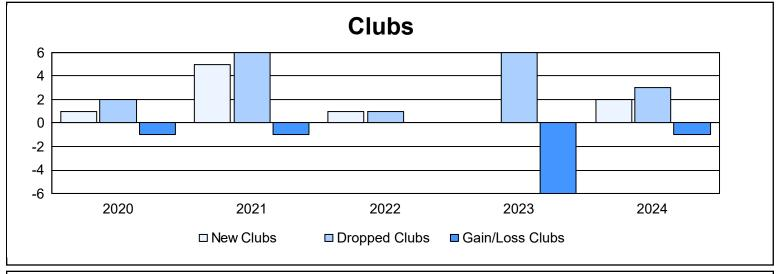
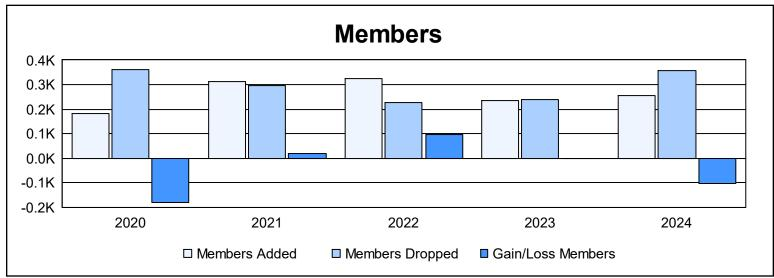
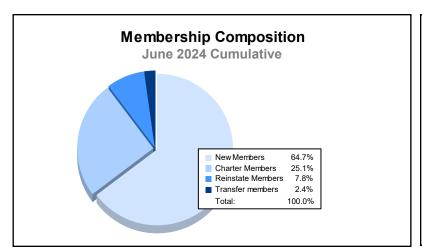
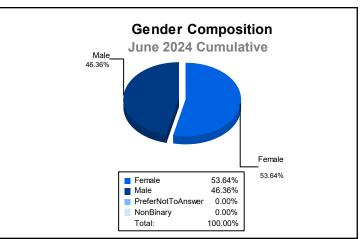
District 4 L6 As of June 2024 Cumulative

Year	New Clubs	Dropped Clubs	Gain/ Loss Clubs	New Members	Charter Members	Reinstate Members	Transfer Members	Total Member Added	Total Members Dropped	Gain/ Loss Members
2019-2020	1	2	-1	140	26	7	8	181	362	-181
2020-2021	5	6	-1	156	145	7	6	314	296	18
2021-2022	1	1	0	223	70	20	11	324	227	97
2022-2023	0	6	-6	199	9	7	19	234	237	-3
2023-2024	2	3	-1	165	64	20	6	255	357	-102
Average	2	4	-2	177	63	12	10	262	296	-34









MBR0065 Page 2 of 2 8/14/2024 5:23:04PM